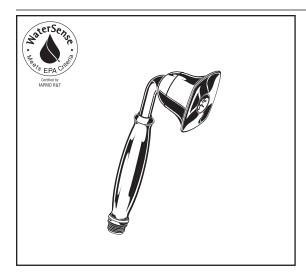
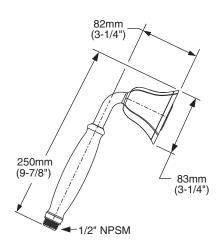


FLOWISE® SQUARE WATER SAVING HAND SHOWER



MODEL NUMBER:

1660.841 FloWise® Square Water Saving Hand Shower



GENERAL DESCRIPTION:

Hand shower uses 40% less water than standard 2.5gpm hand showers. Hand shower rated at 1.5gpm/5.7L/min. maximum flow rate. Hand shower has single spray function using Turbine Technology. Pressure compensating flow control device. Includes check valve.

PRODUCT FEATURES:

Water Saving: Saves 40% in water usage.

Pressure Compensating Flow Control Device: Provides consistent flow over a wide pressure range.

Single Function: Hand Shower provides drenching spray

for full coverage of the user.

Easy Clean Spray Nozzles: Easily clean lime and

calcium build up. Nozzles will not clog.

SUGGESTED SPECIFICATION

Hand shower shall save 40% in water usage. Hand shower shall always start at 1.5gpm/5.7L/min. Hand shower shall have a pressure compensating control device and shall include a check valve. Fitting shall be American Standard Model # 1660.841.

© 2013 AS America Inc.

Revised 10/13



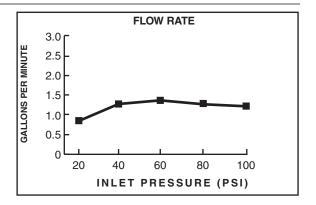
FLOWISE® SQUARE WATER SAVING HAND SHOWER

CODES AND STANDARDS

These products meet or exceed the following codes and standards:

ASME A112.18.1 CSA 125.1





		Finish Options		
Product		Polished Chrome	Oil Rubbed Bronze	PVD Satin Nickel
Number	Description	002	224	295
1660.841	FloWise® Square Water Saving Hand Shower			

Hand Shower Accessories						
Product Number	Description					
8888.035	59" Metal Shower Hose					
8888.053	79" Metal Shower Hose (Chrome Only)					
1660.400	Vacuum Breaker					
1660.410	Shower Arm Diverter					
8888.096	Shower Arm Bracket					

Hand Shower Accessories						
Product Number	Description					
8888.036	Fixed Wall Bracket					
8888.037	Wall Supply					
8888.068	Round Wall Supply					
8888.069	Square Wall Supply					
8888.038	Wall Supply Bracket					